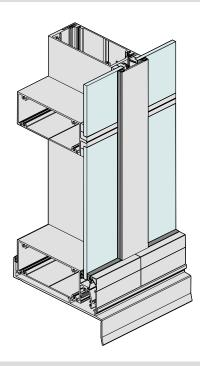
# COMMERCIAL FRAMING | SERIES 607

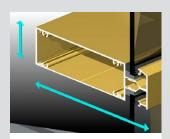
## FaceLINE™ 150mm FRAMING





#### **KEY FEATURES**

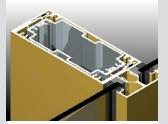
- Series 607 FaceLINE™ shopfront framing I50mm x 50mm with the glazing pocket close to the front face.
- We have designed this front cover framing system with a full depth perimeter frame. This allows us to install the frame into sub-frames without compromising the glazing covers.
- We offer a range of mullion and transom treatments from raised covers through flat covers to structural glazing (no covers).
- There are numerous custom designed extrusions to cater for specific applications. A range of sub-sills cover most installations.
- Sub-head and two piece sub-jambs that don't compromise the glazing system.
- Numerous door thresholds including weather resisting thresholds for external and internal swing doors.
- Compatible with Series 50, 51 and 52 doors.
- Suitable for I and 2-storey buildings.



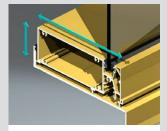
Consistent glazing line is a feature of all AWS Commercial products.



Concealed drainage holes are designed to shed water more efficiently.



Various mullion details for site wind load conditions.



Sub-sill shown above. The central support leg in sub-sill shown above helps support the weight of heavy glass units.

#### **GENERAL**

Max Panel Height Various

Max Panel Width Various

Max Glass Thickness 10.38mm

Frame Depth

## ENERGY

**UW Range** 4.2-6.0

**SHGC Range** 0.36-0.78

## WEATHER

Maximum Water

## ACOUSTICS

**6.5mm VLam Hush™** Rw34 (0;-3)

10.50mm VLam Hush™ Rw37 (0:-3)

10.38mm Lam Rw34 (-1;-2)

6.38mm Lam Rw32 (-2;-3)

Based on tests carried out on Series 400 - similar system.





elevatealuminium.com.au/607